



Parco[°] Nature





Palma Nature





WITHSTANDS FLEXING **CAUSED BY WIND AND TEMPERATURE CHANGES** DOWN TO -20°C



UV RESISTANCE



STRONG AND ROBUST JOINT WELD



FULLY REACH 1907/2006/EG AND SVHC COMPLIANT



SUPERIOR RESISTANCE TO SALT, SEA, SAND AND SÚN



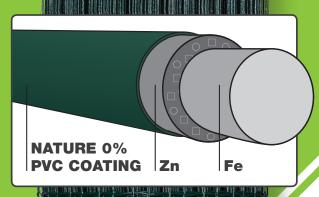
INSTALLATION POSSIBLE IN **TEMPERATURES** DOWN TO -20°C



NO LEACHING OR EMISSIONS OF HARMFUL TOXINS



Exclusive to ArcelorMittal



Compliant with EU standards

Which Nature fence is right for your project?



A high security welded mesh border fence

providing effective security.

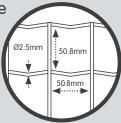


- > Height range: up to 2200mm high
- > Length: 25m
- > Standard colour: Green RAL 6005



A cost effective, high security welded mesh

border fence providing economic security.

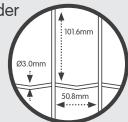


- > Height range: 1000-2000mm
- > Length: 25m
- > Standard colour: Green RAL 6005



A high protection, aesthetic welded mesh border

fence.

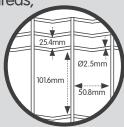


- > Height range: 1500-2000mm
- > Length: 25m
- > Standard colour: Green RAL 6005

Luxor® Nature

A robust welded mesh border fence best suited for residential areas.

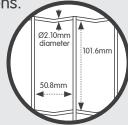
reinforced edges with two small meshes.



- > Height range: 600-2000mm
- > Length: 25m
- Standard colours: Green RAL 6005 or Anthracite RAL 7016



A high visibility welded mesh fence for parks and gardens.



- > Height range: 600-2000mm
- > Length: 25m
- > Standard colours: Green RAL 6005



A cost effective, aesthetic welded mesh fence for parks and

residential gardens.



- > Height range: 1000-1500mm
- > Length: 25m
- Standard colours: Green RAL 6005 or Anthracite RAL 7016



We live on the only planet we have. Choose Nature